

FLAG MEANINGS



GREEN FLAG


All Clear. Can also be used if necessary to signal the start of warm up laps or practice sessions.



GREEN WITH YELLOW CHEVRON FLAG


Restart. Reform on Track.

To be used by the Starter and /or Clerk of the Course in the event of an error of judgement by the Starter.




RED AND WHITE CHEQUERED FLAG

False start or no start, return to pits.




RED FLAG

All racing must cease. No overtaking is permitted. Drivers will indicate by raising their arm and return to the grid at slow speed.




YELLOW FLAG

Danger ahead. Reduce speed, do not overtake and be prepared to change direction. Hazard ahead.




BLUE FLAG

You are about to be lapped by one or more Competitors.




BLACK AND WHITE WITH DIAGONAL JOIN

Displayed with a panel with the Driver's Kart number displayed.
Unsportsmanlike behaviour must report to the Clerk of the Course immediately after race.




BLACK AND ORANGE FLAG

Displayed with panel with Driver's Kart number. Mechanical / safety problem or does not comply with Rules. Return to in grid safely immediately following completion of next lap.



BLACK FLAG

Displayed with panel which shows Kart number. Driver must return to the in grid immediately following completion of the next lap. The Driver may not re-enter the race.



BLACK AND WHITE CHEQUERED

Black and white chequered flag indicates the end of the race.